





Sky infinty Pool:1200m²

Crystal lagoon water: 3000m²

SS

INTRODUCING EIN HILLS PHILOSOPHY ABOVE BELOW UNITS THE DEVELOPER

Tree house resturant: 1200m²

A SIGNATURE STATEMENT OF CASCADING BEAUTY


From as far as 4 kilometers, Ein Hills entrance reflects a rising landmark of cascading waterfalls, tipping at 100 meters of height to tumble down to varied mountain levels, creating sunny pool deck lounges for a mixed residential community to loom into view. Imaginatively masterplanned on 55 acres, characterized by 80% harmonious landscapes, Ein Hills screening technique captures a unique air of sophistication through an elevated vertical community where homes not only open onto shimmering private pools, public lagoons, a recreational promenade and a lively piazza, but also maximize views on Sokhna's serene waterfront from any point. Ein Hills represents a signature statement of natural flow by transforming pools' floors into restaurant roofs, in addition to mixing integrated living essentials such as commercial, dining, retail and entertainment under one seafront roof known as The Hills Hub.



MASIERFLA

AS FAR AS YOU CAN SEA

As its name suggests, 'Ein Hills' is masterfully designed to give through elevated gardens, private parking, shimmering pools eyes to residents, allowing them to capture infinite sea views and cascading terraces serving as brise-soleil to frame sea views. from every point of their elegantly appointed homes while Borrowing serene punctuations from nature, and a soothing color breaking down the site's elemental beauty at The Hills Hub level. palette that resounds with the simplicity of the site, all homes Combining sleek modern architecture with inspiring fine art, the at Ein Hills evoke an expansive feeling of calm while optimizing development implements a unique staggered technique to day-light, natural ventilation and floating landscapes wherever introduce a distinct outlook on typology, lending each home you turn. a serene aesthetic, charactered by incredible functionality





STAND ALONE





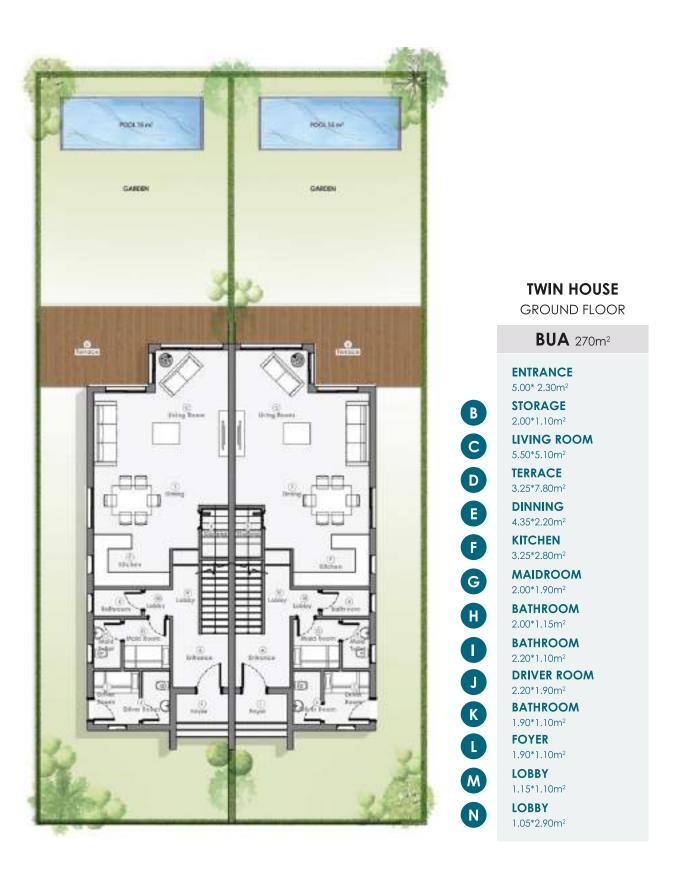


Disclaimer

- 1. All dimensions are measured to structural elements and exclude wall finishes and construction tolerance.
- 2. Diagrams are not to scale and are for illustrative purpose only.
- 3. All rendering and landscape visuals, materials and facades are for illustrative purpose only.
- 4. Shahawi Properties reserve the right to make non-fundamental changes to the measurements and materials provided herein.
- 5. Purchase price is not calculated on a price per square meter basis.
- 6. The unit orientation will be as shown in the parcel layout and not as shown in the floor plans.



TWIN HOUSE











Disclaimer

- 1. All dimensions are measured to structural elements and exclude wall finishes and construction tolerance.
- 2. Diagrams are not to scale and are for illustrative purpose only.
- 3. All rendering and landscape visuals, materials and facades are for illustrative purpose only.
- 4. Shahawi Properties reserve the right to make non-fundamental changes to the measurements and materials provided herein.
- 5. Purchase price is not calculated on a price per square meter basis.
- 6. The unit orientation will be as shown in the parcel layout and not as shown in the floor plans.



TOWN HOUSE



TOWN HOUSE

GROUND FLOOR



TOWN HOUSE
FIRST FLOOR



TOWN HOUSE SECOND FLOOR

Disclaimer

- 1. All dimensions are measured to structural elements and exclude wall finishes and construction tolerance.
- 2. Diagrams are not to scale and are for illustrative purpose only.
- 3. All rendering and landscape visuals, materials and facades are for illustrative purpose only.
- 4. Shahawi Properties reserve the right to make non-fundamental changes to the measurements and materials provided herein.
- 5. Purchase price is not calculated on a price per square meter basis.
- 6. The unit orientation will be as shown in the parcel layout and not as shown in the floor plans.



EVAR CHALET















EVAR CHALET A

	SECOND FLOOR
	BUA 125m ²
A	LOBBY 1.10*6.25m ²
B	BATHROOM 1.90*2.10m ²
6	BEDROOM 1 3.65*3.65m ²
D	M.BATHROOM 2.30*1.90m ²
E	MASTER BEDROOM 3.65*3.65m ²
F	BEDROOM 2 3.65*3.70m ²
G	DINNING 2.00*3.65m ²
H	TERRACE 1.60*4.15m ²
0	POOL 1.50*4.15m ²
1	LIVING ROOM 3.65*5.15m ²
K	KITCHEN 2.40*1.90m ²

Disclaimer

- 1. All dimensions are measured to structural elements and exclude wall finishes and construction tolerance.
- 2. Diagrams are not to scale and are for illustrative purpose only.
- 3. All rendering and landscape visuals, materials and facades are for illustrative purpose only.
- 4. Shahawi Properties reserve the right to make non-fundamental changes to the measurements and materials provided herein.
- 5. Purchase price is not calculated on a price per square meter basis.
- 6. The unit orientation will be as shown in the parcel layout and not as shown in the floor plans.



EVAR CHALET




GRIMALDI CHALET



RAINIER CHALET



RIVIERA CHALET



LAKE LODGES